

RG-EG100/200 Series Reyee SMB Cloud Managed Router

DATASHEET



Highlights

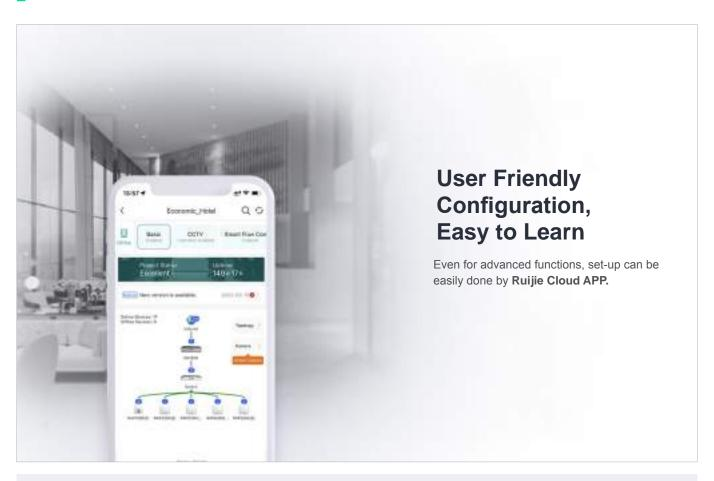
- User friendly configuration, easy to learn.
- Support unbreakable and load balancing multi-WAN internet.
- Easy to block unwanted applications with automatically updated library.
- Customize portal page, what you see is what you get.
- Secure access your internal device remotely.


Highlight Features






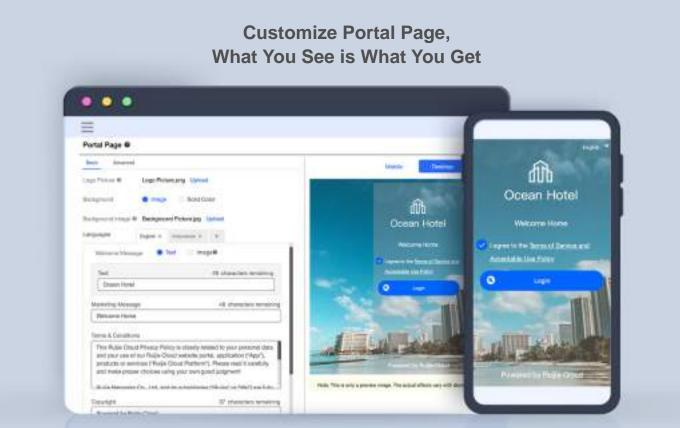
| Highlight Features





Highlight Features





| Highlight Features



Secure Access Internal Device Remotely

No matter dynamic or even private IP on gateway WAN port, Securely monitoring the NVR/IPC/Internal Server anytime from anywhere .



Cloud, Make Your Business Easy

- Self-organizing network
- Centralized network management
- Scenario based configuration
- Cloud portal authentication
- Remote monitoring and maintenance





Basic Specifications					
Model	RG-EG105G V2	RG-EG105G-P V2	RG-EG210G-P	RG-EG210G-E	
Fixed WAN Port	1 10/100/1000M Base-T ports	1 10/100/1000M Base-T ports	1 10/100/1000M Base-T ports	1 10/100/1000M Base-T ports	
Fixed LAN Port(s)	4 10/100/1000M Base-T ports	4 10/100/1000M Base-T ports	9 10/100/1000M Base-T ports	9 10/100/1000M Base-T ports	
LAN/WAN Switchable Port(s)	1 10/100/1000M Base-T ports	1 10/100/1000M Base-T ports	3 10/100/1000M Base-T ports	3 10/100/1000M Base-T ports	
RAM	128 MB	128 MB	256 MB	256 MB	
Flash	16 MB	16 MB	16 MB	16 MB	
Recommended Clients	100	100	200	200	
Recommended Bandwidth	600 Mbps asymmetric bandwidth (flow control disabled) 500 Mbps asymmetric bandwidth (flow control enabled)			1000 Mbps asymmetric bandwidth (flow control disabled) 1000 Mbps asymmetric bandwidth (flow control enabled)	
Local Power Supply	Support 220V AC loca	Support 220V AC local power supply			
Power Consumption	<6 W	<60 W (With PoE load)	<80 W	<15 W	
Basic Network Features					
Network Access	PPPoE dial-up DHCP client Static IP Automatic identification of access methods Automatic avoidance of WAN port address conflicts MAC cloning Obtaining account passwords from existing routers				
Routing	Static routing Policy-based routing Carrier address routing Active/standby mode Load balancing based on source address Flow-based load balancing Port-based weighted load balancing of data streams				



Hardware specifications				
Model	RG-EG105G V2	RG-EG105G-P V2	RG-EG210G-P	RG-EG210G-E
Security	ACL IP-MAC binding MAC address filtering dynamic ARP static ARP binding NAT NAPT port mapping			
Other Protocols	DHCP Server DHCP Client DHCP Option43 / 138 DNS Client DNS Server DNS Proxy NTP DDNS	}		
Gateway				
Application Recognition	Built-in self-developed Automatic upgrade. S		database to identify ap	plications
Flow Control	Support custom flow of IP-based automatic based automatic base		gnment.	
Traffic Audit	Real-time traffic audit IP traffic visualization			
Behavior Management	Time-based and IP powebsite filtering App Control User Management.	olicy-based access con	itrol	
VPN	IPsec VPN (8 tunnels L2TP(8 tunnels) PPTP(8 tunnels) Open VPN(16 tunnels			
Marketing Authentication	WiFiDog (SMS auther	ntication and one-click	authentication)	
Local Authentication	Password authenticate QR code authenticatio voucher authenticatio	on		



Wireless Management				
Model	RG-EG105G V2	RG-EG105G-P V2	RG-EG210G-P	RG-EG210G-E
Management Capacity	In AC mode, the maximum management capacity is 300 In gateway mode, the maximum management capacity is 32		In AC mode, the maximum management capacity is 500 In gateway mode, the maximum management capacity is 150	In AC mode, the maximum management capacity is 500 In gateway mode, the maximum management capacity is 150
AP Management	Support multi-SSID co SSID hiding channel setting power setting AP wired port setting AP online upgrade STA quantity setting STA blacklist and white			
Roaming	Support local forwarding roaming Layer 2 roaming Layer 3 roaming between APs viewing of STA roaming track			
	Swit	tch managemer	nt	
Management Capacity	Management Capacity Maximum manageable cloud managed switches: 128			
Port Management	Loop protection port mirroring port isolation port configuration POE configuration port limit storm control static MAC MAC search			
Status Display	Port statistics monitoring information cable detection VLAN configuration MAC list	า		
Upgrade Management	Per-device upgrade Batch upgrade			

Specifications

Value Added Features					
Model	RG-EG105G V2	RG-EG105G-P V2	RG-EG210G-P	RG-EG210G-E	
Featured Solutions	Single-cable IPTV solution port service VLAN and network segment isolation solution smart fault diagnosis solution intranet penetration solution auto-networking solution				
Management	eWeb and Ruijie Cloud				
Physical Specifications					
Dimensions	206.5 mm × 108.5 mm × 28 mm	206.5 mm × 108.5 mm × 28 mm	202 mm × 107 mm × 28 mm	440 mm × 43.6 mm × 200 mm	
Weight	0.84 kg	0.84 kg	1.45 kg	2.35 kg	
Temperature	Operating temperature: 0 ~ 40°C Storage temperature: -10°C ~ 70°C				
Humidity	Operating humidity: 10% \sim 90% (non-condensing) Storage humidity: 5% \sim 95% (non-condensing)				

Package Contents

Device	RG-EG105G V2	RG-EG105G-P V2	RG-EG210G-P	RG-EG210G-E
Foot Pad	4	4	4	4
Power Adapter	1	1	1	-
Mounting bracket	-	-	-	2
M4x8 Screws	-	-	-	6
Power cord	-	-	1	1
Power cord retention clip	-	-	-	1
Quick Start Guide	1	1	1	1
Warranty Card	1	1	1	1
Package Weight	0.9 kg	1.3 kg	1.5 kg	3.25 kg
Package Dimension (w x d x h)	537 mm x 283 mm x 348 mm	533 mm x 279 mm x 340 mm	598 mm x 350 mm x 330 mm	560 mm x 470 mm x 380 mm

Ruijie | 意Rcycc

Redefine your easy network



Ruijie Networks Co., Ltd Floor 11, East Wing, Zhongyipengao Plaza, No.29 Fuxing Road, Haidian District, Beijing China Website: https://www.ruijienetworks.com